2017 ANNUAL REPORT

NEBRASKA

Good Life. Great Future.

DEPARTMENT OF MOTOR VEHICLES

Pete Ricketts, Governor Rhonda K. Lahm, Director



Good Life, Great Future.

DEPARTMENT OF MOTOR VEHICLES



April 2018

Data Dicketts Commen

The 2017 Annual Report of the Department of Motor Vehicles highlights the work of the men and women who serve fellow Nebraskans throughout the year. We strive to provide customer centric services by fulfilling our mission of "Exceptional employees deliver accurate, secure and innovative services. Following are a few of the highlights.

The enactment of LB 164 by the Nebraska Legislature brought full circle the pilot Lean Six Sigma project for the State of Nebraska. One provision of the bill eliminated the requirement to send data to insurance companies, which was not being used.

In an effort to better communicate with our customers the agency website was completed redesigned and launched in July. The re-design has been recognized by winning three separate awards. More importantly, many of our customers have commented they are able to find the information they need in a convenient and timely manner.

In the fall we launched a new online service to assist our Commercial Driver License holders. Most Commercial Driver License holders are now able to renew their license online as well as apply for a replacement license.

In partnership with the Department of Correctional Services, we have developed a process for inmates to receive a state identification card or replacement driver license prior to release from the institution. The program was piloted in Lincoln, and will be expanded to Correctional facilities in other locations in 2018.

A cooperative effort with the Nebraska Commission for the Deaf and Hard of Hearing resulted in the production of an instructional video for renewing your driver license online. We look forward to working with the Commission of other projects in the future.

We seized the opportunity to collaborate with some of our colleagues taking a proactive approach to make our highways safer. The Department of Motor Vehicles and the Health and Human Services Department joined efforts to produce and distribute the Graduated Driver License Card; which received an award. We teamed up with the Federal Motor Carrier Safety Association to distribute information on Truckers Against Trafficking.

The achievements listed above are the result of our valued partners; state legislators, fellow state agencies, customers, county officials and private partners. Thank you.

If you desire or need additional information from the Department of Motor Vehicles, please visit our website at www.dmv.nebraska.gov or feel free to contact us at 402.471.3900.

Sincerely,

Rhonda K. Lahm, Director

Department of Motor Vehicles

P.O. Box 94789 301 Centennial Mall South Lincoln, Nebraska 68509 OFFICE 402-471-3900 FAX 402-471-3920

dmv.nebraska.gov

Rhonda K. Lahm, Director

Rhonda K. Colm

TABLE OF CONTENTS

Vision & Mission Statement	4
Excellence in Leadership	5
Department of Motor Vehicle Service Years	5
Campaign Against Hunger	6
Statewide Combined Campaign	7
Industry Leaders/Awards/Committees	8
Director's Office	11
Legal Division	12
Administrative License Revocation (ALR) Statistics	13
Information Systems Division	14
Motor Carrier Services Division	15
Motor Carrier Services Statistics	17
Financial Responsibility Division	18
Financial Responsibility Statistics	20
Driver Licensing Services Division	21
Driver Licensing Services Statistics	23
Driver Licensing Services Document Types	24
NE Licensed Drivers by Type of License	26
School Permit Drivers by County	27
Driver and Vehicle Records Division	28
Specialty and Organizational Plates	30
Driver and Vehicle Records Statistics	33
Total Vehicles Registered	35



DEPARTMENT OF MOTOR VEHICLES

Our Vision

Our vision is to have quality, accessible, secure services available for all Nebraska DMV customers.

Our Mission

Exceptional employees deliver accurate, secure and innovative services.

2017 Leaders



SERVICE YEARS

45 YEARS LOUISE SEBREE

40 YEARS

VERONICA LUEDERS ARNITA ENDACOTT SHELLY MUNDT DEB OBERMILLER PAUL COCKSON

35 YEARS

BETH HARTLEY
BETTY JOHNSON

30 YEARS
DIANNE RICO

25 YEARS
NOELIE SHERDON

20 YEARS

RHONDA SMITH GLORIA DOHRMAN ANNA WEHNES JULIE NAGENGAST

EXCELLENCE IN LEADERSHIP

Ashley Johnson

Ashley endured a challenging supervisor task in District 4 and 5. (that's half the state!) With a District 1 (Omaha) shortage, decisions were made to distribute staff to Omaha. Ashley would lose two to three of her personnel each week despite being short staffed herself. She proved to be both a logistical wizard and leader by example during this stressful situation. With 30,000 square miles of area, it was a chore to make sure examiners were in place at each location so each office could open daily. She did not hesitate to step up and fill in wherever needed. Ashley is a supervisor who puts herself on the same level with her staff – gaining the mutual feeling of trust, confidence and respect of her employees.

Joan Johnson

The DMV participated in a pilot project for the State of Nebraska Lean Six Sigma implementation. Joan was all in from the beginning. After the initial Kaizen event, Joan took the initiative to attend additional training. She is the leader of daily huddles and monitoring of metrics. Joan is an avid promoter of Lean Six Sigma principles not only in her division, but also with other personnel. She listens to others and applies their input where possible. After monitoring data from the Kaizen event, they recommended eliminating a process they were completing. This suggestion was accomplished through legislation in 2017. Joan's leadership in the continuous improvement process sets a positive example for members of the agency.

15 YEARS
WANDA RAINS
LOUIS MOSTEK

RACHELE POSPISIL

10 YEARS CHERI SYNOWICKI

5 YEARS
HEATHER BRUNS
MELISA BROWNSON

CARLA GREEN
JACQUELINE MORGAN
AMIE BUGAY
DOUG EVANS
LORI KOZISEK
NICK NEBEN
VALERIE NIELSEN
BURDETTE SLAMA
SAM COLE

In 2017, the DMV recognized 29 employees with a combined total of over 560 years of public service.

DMV Winter Drive - Cedars

Each year during the holiday season the DMV employees choose a group in the community to donate items to. This year, Cedars was our selected group. DMV Employees generously collected a variety of gifts including gift cards for fuel, grocery stores, retail and restaurants. We hope to have made one family's holiday more joyful and less stressful.



CAMPAIGN AGAINST HUNGER

The DMV participates in the statewide Campaign Against Hunger to benefit the local Food Bank. Employees voluntarily bring food items and/or cash donations. DMV employees have proven every year their generosity to the people of Lincoln. The DMV not only donated barrels of food, but donated \$500 to the Food Bank of Lincoln. In 2017, the State of Nebraska collected 15,245 lbs. of food and raised nearly \$47,000.









DIRTTIRED





Gardening Chics Mary, Jen, Lynn, Brenda





WATERING STATION


The goal was to water a plant with a water bottle! The entire water bottle had to be empty, so you had to go as fast as you can! Yes, there was a whole lot of shaking going on.



Grow Nebraska

As part of Team Four, "Grow Nebraska", coached by DMV Director Rhonda Lahm, the DMV staff held a friendly competition of gardening events with a theme, "How Does Your Garden Grow?"

The events and DMV employees help raise \$800 towards the 2017 Statewide Combined Campaign.



PLANTING STATION

You must plant a plant in dirt with one hand behind your back....Yes, it can be completed and in record time!





TOOL STATION

Pack all the awkward sized tools back into the toolbox and be able to get it shut. Time matters!



Honorable Judges Rhonda, Darrell, Julie

Awards

Won Best.Gov Mobile Website Award from Mobile Web Awards for re-design of agency website.

DMV website re-design won a Golden Davey Award for Government Website.

DMV and Health and Human Services (HHS) cooperative effort on the Graduated Driver License Card received the CS Colln's 0 to 60 Accelerating Change Award.

Committees

Director's Office

Rhonda Lahm serves as the American Association of Motor Vehicle Administrator's (AAMVA) Board of Directors as the Vice-Chair. The Association promotes reasonable and uniform best practices and laws throughout member jurisdictions.

Motor Carrier Services

Laurie Glenn was asked by the International Registration Plan (IRP) Board of Directors to serve on the Awards Committee. Laurie also served on the IRP Education Committee.

Joel Foreman served on the IFTA Audit Committee.



Hard work pays off for the Nebraska Department of Motor Vehicles receiving two awards for the new DMV re-designed website. Access your services on the phone, tablet or PC.

Mark Byrne served on the International Fuel Tax Agreement (IFTA) Program Compliance Review Committee and the Unified Carrier Registration (UCR) Audit Committee.

Heidi Crawford was a member of the International Registration Plan (IRP) Audit Committee and the Dispute Committee.

Legal Division

Ken Lackey serves on the Impaired Driving Task Force in conjunction with the Department of Transportation to enhance the State of Nebraska's Impaired Driving Strategic Plan.

Driver and Vehicle Records

Betty Johnson served as the chairperson of the American Association of Motor Vehicle Administrator's (AAMVA) Vehicle Committee. The Committee promotes reasonable and uniform best practices and laws throughout member jurisdictions. As a member of the Vehicle Committee, Betty moderated and presented information during multiple sessions at several AAMVA hosted events.

Betty is a member of the AAMVA Autonomous Vehicle Best Practices Working Group. The purpose of the Working Group is to work with the AAMVA jurisdictions, law enforcement, federal agencies and other stakeholders to gather, organize and share information with the AAMVA community related to the development, design, testing, use and regulation of autonomous vehicles and other emerging vehicle technology.

Betty Johnson also serves as a member of the Nebraska Organ Recovery System Board of Advisors.

Financial Responsibility

Kathy Van Brocklin serves on the State to State (S2S) Governance Committee.

Joan Johnson is a member of Drive Smart Nebraska Coalition.

Driver Licensing Services

Sara O'Rourke serves on the Strategic Highway Safety Committee, NE Safety Center Advisory Committee and Teen Driver Safety Committee.

Driver Licensing staff met with members of the International Leadership Program in Grand Island. Representatives were from Maldives, Nepal, Pakistan, and Sri Lanka to see and talk about the process we use for security in issuing documents and the type of security features in the documents.

Eclipse Day - August 21

A sight of a lifetime.....



Millions of people across the United States saw nature's most wondrous spectacle – a total eclipse of the Sun. Lincoln, Nebraska was fortunate to be


along the path of the eclipse. Although in Lincoln we had cloudy overcast weather, this eclipse-seeking crowd didn't seem to mind. The total eclipse lasted for just over one minute. Staff enjoyed this surreal view with the appropriate safety eyewear. The next total solar eclipse is in the USA on April 8, 2024, unfortunately, not in the path of Lincoln, Nebraska. How old will you be for the next eclipse?





CONGRATULATIONS TO **JOAN JOHNSON, FINANCIAL RESPONSIBILITY, AND JACQUIE LOWE, DRIVER LICENSING SERVICES** FOR RECEIVING A CERTIFICATE OF COMPLETION TO THE LEADERSHIP

ACADEMY FROM THE NEBRASKA STATE GOVERNMENT.



Summary

The Nebraska Department of Motor Vehicles (DMV) is charged with the responsibility for the regulation, enforcement and education of motor vehicle operators and vehicle requirements. The DMV ensures that licensed drivers meet the eligibility requirements for operating a motor vehicle and those vehicles are properly titled and registered. An additional purpose is to generate and collect revenues that support not only the services offered by DMV but also government entities.

The DMV is composed of seven divisions. We are a support services office for the Department of Motor Vehicles. Functions in the Director's Office provide overall assistance to the operations of all divisions within the Department of Motor Vehicles. The director also serves as the chairperson of the Motor Vehicle Industry Licensing Board.

DIRECTOR'S OFFICE

Goals

- Website redesign.
- To be accessible to all DMV customers.

Accomplishments

- New modernized website launched.
- All DMV employees completed Phase II of Active Shooter Training.
- Completed prioritization of Mission Essential Functions for the agency Continuity of Operations Plan (COOP).
- Completed two projects for operational efficiency.
- All DMV Administrative staff completed Lean Six Sigma Yellow Belt Training.
- Updated agency Disaster Recovery Plan.
- Deputy Director and Director completed requirements for Executive Green Belt Certification.
- Completed draft of agency Continuity of Operations Plan.

DMV celebrated eight retirements in 2017, including six long term DMV employees with 20+ years of service. Totaling 215 years of experience!

DMV had 34 vacancies for a 17% turnover rate.

Summary

LEGAL DIVISION

The Legal Division performs and manages legal work for the Department to support the work of the agency's other divisions. Major focuses include preparation and support of agency legislation; preparation, review, and renewal of contracts; preparation and review of various legal documents; review of federal laws and regulations to comply with federal mandates; and conducting administrative appeals for the agency. The Legal Division handles applications for persons applying to the Board of Pardons for reprieve of fifteen year license revocations, manages certification of Safety Training Option Programs (STOP), certifies ignition interlock providers, and provides manufacturers' warranty information to the public. The Legal Division administers the Administrative License Revocation (ALR) program to remove the driver's licenses of persons arrested for drunk driving in Nebraska.

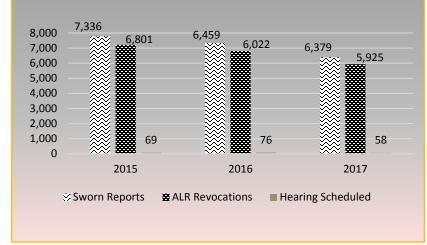
Goals

- Administer the ALR program in compliance with statue and case law.
- Promulgate rules and regulations for the DMV in compliance with the Administrative Procedure Act with input from stakeholders and department managers.
- Prepare and review contracts and other legal documents.
- Manage administrative hearings and appeals.
- Provide legal support to DMV Divisions.

Accomplishments

- ALR Program affirmed the administrative revocation of 5,925 drivers.
- Held five public hearings for rule & regulation revisions: alphanumeric license plates, organ donors, handicapped permits, specialty license plates & driver safety training rules.
- Processed 34 applications for fifteen-year license revocation reprieves/commutations.
 Nine applications were granted reprieves, four denied, one applicant granted

commutation, and one reprieve rescinded. Nineteen applicants pending review.



- Coordinates various claims and prepares response submitted to the State Claims Board. Fourteen claims were processed.
- 6,379 sworn reports were received.
 - 58 hearings were scheduled.
 - 5.925 licenses were revoked.
 - 10 District Court decisions were appealed to the Court of Appeals or Supreme Court.

							N	ebrasl	ka							-
				Adı	ministr	ative	License	Revo	catio	on (A	LR) S	tatistics				
										•	, -					
Year	DUI Arrests Reported	ALR Sworn Reports Received	* % of Sworn Reports Received Compared to Arrests	Petitions for Hearing Received	** % of Sworn Reports Received Petitioning for Hearing	Hearings Scheduled	Dismissals/ All Reasons	*** % of Dismissals	ALR 1 Year Refusal	ALR 90 Day ***2012 ALR 180 days	ALR 1 Year	# Total ALR Revocations	^% of Sworn Reports Received Resulting in Revocation	Appeals Filed in District Court	% of Appeals/ ALR Revocati ons	Average Blood Alcohol Content
1993	12,140	11,122	91.6%	3,363	30.2%	2,973	680	6.1%	918	7,896	240	9,054	81.4%	N/A	N/A	0.174
1994	12,930	11,696	90.5%	3,895	33.3%	3,568	844	7.2%	1,084	8,265	813	10,162	86.9%	N/A	N/A	0.171
1995	12,841	8,268	64.4%	3,054	36.9%	3,014	920	11.1%	835	5,433	848	7,116	86.1%	N/A	N/A	0.172
1996	12,763	10,330	80.9%	3,231	31.3%	3,138	951	9.2%	865	6,047	1,179	8,091	78.3%	217	2.7%	0.174
1997	13,119	11,217	85.5%	3,971	35.4%	3,698	1,685	15.0%	985	6,497	1,586	9,068	80.8%	N/A	N/A	0.170
1998	13,439	11,048	82.2%	4,066	36.8%	3,748	1,577	14.3%	914	6,245	1,710	8,869	80.3%	N/A	N/A	0.169
1999	13,422	10,881	81.1%	4,336	39.8%	4,026	1,725	15.9%	897	6,072	1,727	8,696	79.9%	N/A	N/A	0.168
2000	11,948	9,852	82.5%	3,958	40.2%	3,650	1,660	16.8%	834	5,268	1,802	7,904	80.2%	N/A	N/A	0.169
2001	12,166	10,283	84.5%	4,196	40.8%	3,883	1,675	16.3%	746	5,521	1,798	8,065	78.4%	387	4.8%	0.164
2002	13,154	11,718	89.1%	5,152	44.0%	4,799	2,061	17.6%	780	6,479	1,972	9,231	78.8%	430	4.7%	0.159
2003	13,415	12,715	94.8%	5,744	45.2%	5,277	2,418	19.0%	811	7,052	2,253	10,116	79.6%	405	4.0%	0.156
2004	14,093	13,038	92.5%	6,209	47.6%	5,518	2,414	18.5%	862	7,642	2,550	11,054	84.8%	416	3.8%	0.157
2005	14,525	13,321	91.7%	6,581	49.4%	6,040	2,245	16.9%	872	7,968	2,789	11,629	87.3%	436	3.7%	0.160
2006	13,421	12,310	91.7%	6,097	49.5%	5,581	2,107	17.1%	881	7,401	2,555	10,837	88.0%	448	4.1%	0.158
2007	13,437	12,069	89.8%	5,454	45.2%	5,217	1,968	16.3%	907	7,267	2,357	10,531	87.3%	518	4.9%	0.159
2008	13,660	12,712	93.1%	6,139	48.3%	5,624	1,905	15.0%	926	7,555	2,764	11,245	88.5%	594	5.3%	0.158
2009	13,399	12,444	92.9%	6,195	49.8%	5,730	2,170	17.4%	842	7,317	2,656	10,815	86.9%	524	4.8%	0.159
2010	12,399	11,435	92.2%	5,664	49.5%	5,165	1,836	16.1%	725	6,650	2,358	9,733	85.1%	441	4.5%	0.159
2011	12,207	11,024	90.3%	5,421	49.2%	5,150	1,599	14.5%	749	6,695	2,314	9,758	88.5%	471	4.8%	0.160
2012	10,718	9,943	92.8%	404	4.1%	595	679	6.8%	823	6,750	2,442	10,015 *	100.7%	82	0.8%	0.161
2013	9,343	8,596	92.0%	155	1.8%	101	598	7.0%	776	5,350	1,978	8,104	94.3%	21	0.3%	0.162
2014	8,617	7,771	90.2%	102	1.3%	69	600	7.7%	730	4,717	1,762	7,209	92.8%	14	0.2%	0.164
2015	8,199	7,336	89.5%	125	1.7%	76	643	8.8%	770	4,385	1,646	6,801	92.7%	12	0.2%	0.171
2016	7,311	6,459	88.3%	118	1.8%	76	549	8.5%	702	3,891	1,429	6,022	93.2%	7	0.1%	0.167
2017	N/A	6,379	N/A	102	1.6%	58	576	9.0%	618		1,414	5,925	92.9%	10	0.2%	0.165
	/ 1, 1993				ation (ALR) L	aw						did not have he				
	/ 1, 1994		-	-	er 21 Drivers							eals were filed in	n January and	February	2012, after	that 18)
	28, 1999	•	Container La	aw .				***ALR cha		n 90 days 1	to 180 da					
	nber 1, 200							N/A - Not A	vallable			NOTE:	and % of *a::-	sations +-	tal mara +1	han 100%
	September 4, 200516 BAC Law % of dismissals and % of revocations total more than 100% July 14, 200615 BAC Law due to revocations dismissed pursuant to bypass [60-498.02]															
-	/ 1, 2008		age "Dram S	Shop" Law								and some dismi		•	to Dypass	[00-430.02(
	, 1, 2009		n Interlock I	-									с аррс			
	, 1, 2012		ed Ignition		aw							Revocations are	counted and	percentag	ge calculate	ed on the
* ALR	Sworn Rep	orts Recei	ved / DUI A	rrests Repo	rted = Percei	nt of Sworn F	Reports Recei	ved compar	ed to Arre	ests		last day of the n	nonth the rev	ocation w	as ordered	١.
** Peti	tions for H	earing Re	ceived / AL	.R Sworn Re	ports Receiv	ed = Percent	of Sworn Rep	orts Receiv	ed Petitio	oning for H	learing					
				•	Percent of Di							Dismissals are o	ounted and p	ercentage	calculated	d 45 days
				-			cluded Autor	_			arings.	after the last da	y of the mont	th the revo	cation wa	s ordered.
^ Total	ALR Revoc	ations / Al	R Sworn Re	ports Rece	ived = Percer	nt of Sworn R	Reports Recei	ved Resultir	ng in Revo	ocation						

INFORMATION SYSTEMS DIVISION

Goals

- Provide electronic road test systems to the training schools.
- Implement payment processing for DMV office in the Omaha metro area
- Implement industry changes for Verification of Lawful Status LS 3.2-Verification of U.S. Citizenship and Immigration Services documents.
- Complete Continuity of Operations Plan (COOP) training and desktop exercise.
- Migration of the DMV printers to the State Enterprise Service.
- Virtualization of the DMV domain controllers
- Reconfigure county office IP structures.
- Create SCCM server for desktop imaging and updates.
- Decommission DMV server room.
- Implement online driver exam scheduling.
- Integrate personal identifier information into the Titling System.
- Continue the Vehicle Title and Registration System modernization project.
- Continuation of data analysis and clean-up in preparation for the modernized Vehicle Title and Registration System.

Accomplishments

- Implemented online change of address feature for CDL/medical certification and citizenship for driver license renewal.
- Added Commercial Driver License renewal/replacement to current online services
- Installed a new Lobby Management System for the larger DMV examining offices.
- Installed and tested new Driver License issuance hardware.
- Created draft DMV COOP Plan.
- Migrated DMV users to the State Enterprise Domain.

Summary

The Information Systems Division responsible is for the development, installation, maintenance and support of all DMV related business applications. The Division provides technological tools, expertise and support needed to develop more efficient methods to serve our customers, employees, and the residents of Nebraska. The focus of the DMV has been to provide customers with access to both services and data hosted by the DMV.

- Migrated DMV file servers to the State Enterprise Service.
- Implemented a new license plate series.
- Completed tax district annexation and implemented wheel tax in Hall County.
- Added new specialty plates to the Vehicle Title Registration and System.
- Continued data analysis and clean-up in preparation for the Vehicle Title and Registration modernization.

The Information Systems Division provides needed support and provides effective and efficient methods to serve DMV employees and the residents of Nebraska.

MOTOR CARRIER SERVICES DIVISION

Summary

The Division of Motor Carriers serves the trucking industry by administrating a variety of programs related to the industry by regulating compliance with the International Registration Plan (IRP), the International Fuel Tax Agreement (IFTA) and the Unified Carrier Registration System (UCR). These programs collect and distribute fees and taxes between member states and provinces.

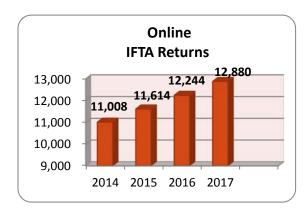
Goals

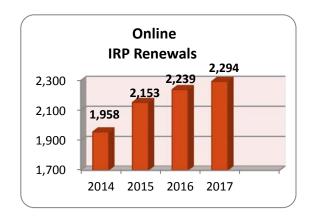
 Continue to meet or exceed the number of audits required under the IRP, IFTA and UCR agreements.

- Encourage and support our online services.
- Monitor closely the fuel tax dollars associated with the IFTA program. 2017 numbers reflect a significant change in tax collected through the IFTA program. There was a 74.6% decrease in the IFTA tax dollars distributed to the Highway Trust Fund CY2016 (5,968,152) to CY2017 (1,517,702).

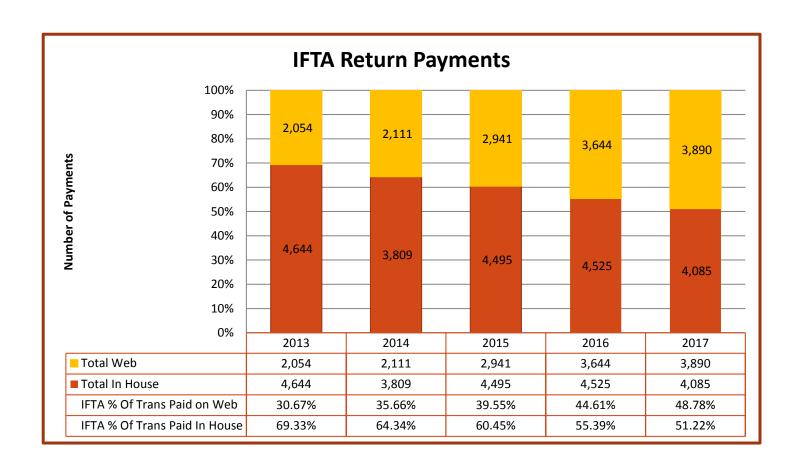
Accomplishments

- Successfully completed changes necessary to satisfy the IRP standardization project.
- Increased usage of online services including filing the quarterly IFTA tax return, processing annual IRP and IFTA renewals and utilizing the online payment engine to pay IRP registration fees and IFTA tax payments.
- Partnered with Federal Motor Carrier Safety Administration (FMCSA) to distribute information on Truckers Against Trafficking in the 2018 renewal packets for the commercial motor carriers.





2017 Motor Carrier Services



2017 DMV Annual Report

	2017 DMV Annual Report
Motor Carrier Services Statistics – 2017	,
Nebraska Based Carriers	
IRP Carriers	4,360
IRP Fleets	4,387
IFTA Carriers	4,417
UCR Carriers	8,187
Nebraska Based Vehicles	
Power Units	39,810
Trailer Units	80,039
Total Power/Trailer Units	119,849
Nebraska Based Carriers Field Audits	
IRP Audits Completed	148
IFTA Audits Completed	155
UCR Audits Completed	66
Audits Processed from other Jurisdictions	5,216
Titles Issued for Apportioned Vehicles	19,211
Liens Noted	5,215
Total IFTA Decals Issued	54,582
International Registration Plan (IRP)	04,002
Fees & Refunds Distributed to other IRP Jurisdictions	\$45,611,046
Nebraska IRP Fees to Highway Trust Fund & MV Tax Fund	\$32,793,174
Total IRP Fees Collected	\$78,404,220
	\$76,404,220
International Fuel Tax Agreement (IFTA) Taxable Gallons	200 004 044
	288,991,914
Tax Paid Gallons (Paid at Nebraska Retail Outlets)	283,072,486
Net Gallons (calculated)	5,919,428
Tax Distributed to other IFTA Jurisdictions	\$5,563,553
Nebraska Tax Collected on Returns	\$1,517,702
Total Tax Collected through the IFTA Program	\$7,081,255
Total Fuel Tax Paid by IFTA Carriers (calculated)	\$78,461,305
288,991,914 x average tax rate (.2715)	
Unified Carrier Registration (UCR) Fees	\$200 F07
Fees Collected in 2017	\$306,597
Fees Distributed to other UCR States in 2017	\$306.597
Nebraska Fees to General Fund (Distributed in 2017, collected in 2016)	\$741,974
Total MCS Fees and Tax Distribution	20101000
Fees Distributed to Highway Trust Fund & MV Tax Fund	\$34,310,876
Fees Distributed to the General Fund	\$741,974
Fees & Refunds Distributed to other States	\$51,481,196
Total MCS Fees and Taxes Distribution	\$86,534,046
IRP online Filings	
Renewal filings	2,294
Temporary Registrations	19,785
IFTA online Filings	
4th Quarter Return 2016	3,247
1st Quarter Return 2017	3,184
2nd Quarter Return 2017	3,178
3rd Quarter Return 2017	3,271
Total IFTA Returns Filed Via the Web	12,880
Permits	
Prorate Permits	1,728
Fuel Permits	1,344
Combined Prorate & Fuel Permit	5,698
Total Permits	8,770

FINANCIAL RESPONSIBILITY DIVISION

Goals

- To eliminate the mailing of Insurance Form 21L to insurance companies as a result of a Lean Six Sigma Kaizen event in 2016. It was discovered of the 30,381 forms mailed out, only .22% contained information which was actionable.
- Continue daily "huddles", focusing on customer phone calls and the amount of time the customer is on hold waiting for a representative. Huddles provide a productive time for staff and management to communicate issues and celebrate successes. Yellow belt training was offered to supervisory staff and two employees have completed the training.

Summary

The Financial Responsibility Division (FR) identifies individuals from driving, court, and accident records who have unsafe driving histories. Driving privileges are denied via disqualification (CDL), suspension or revocation and subsequently reinstated when qualified.

The FR Division facilitates the issuance of employment, medical hardship, and ignition interlock permits. They aid in the collection of traffic fines and child support payments.

Work with the Nebraska Supreme Court to electronically dismiss court convictions from the driver history record.

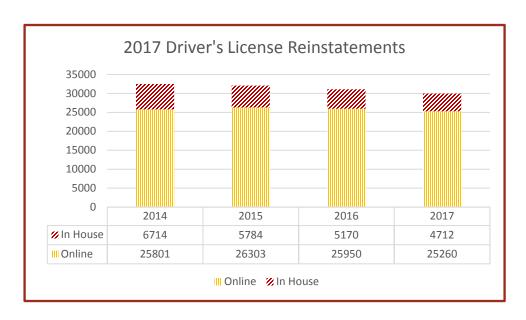
Accomplishments

- Passage of Legislative Bill 263 eliminating the mailing of Insurance Form 21L.
- Process driver license suspensions, revocations and reinstatements.
- Update drivers' traffic violation records.
- Respond to phone inquiries and walk-in customers.
- This past year we worked with Nebraska Interactive to develop a website that allows insurance companies to provide the SR22/SR26 certificate of insurance notification electronically. This project continues into 2018.
- Responded to 69,202 phone inquires which was lower than 2016 due to staffing changes.
- Four new employees received extensive training.
- Assisted 6,092 customers in-person from April December.

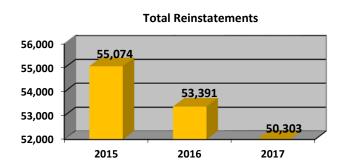
The Financial Responsibility Staff responded to 69,202 phone inquiries in 2017 and 6,092* walk-in customers.

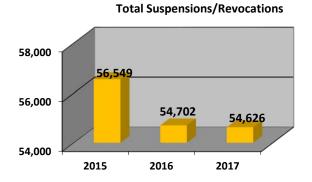
*April - December

Driver License Reinstatements Online Statistics vs In-House









Financial Responsibility Statistics 2017

Traffic Violation Suspensions/Revocations	
Court-Ordered Suspensions	8,262
Insurance Cancellation Suspensions	8,105
Failure to Comply with Traffic Citation Suspensions	16,316
Point Revocations	1,076
Administrative License Revocations (ALR)	5,925
Commercial Driver License (CDL) Disqualification Revocations	575
No Proof Insurance Suspensions	5,831
Accident Suspensions	2,465
Violate Support Order	5,477
Underage 21 Driver Fail to Complete Driver Improvement Course	594
Total Suspensions/Revocations	54,626
Traffic Violation Reinstatements	
Court-Ordered Suspensions	8,530
Insurance Cancellations	8,123
Failure to Comply with Traffic Citations	15,083
Point Revocation	939
Administrative License Revocations (ALR)	5,932
Commercial Driver License (CDL) Disqualifications	454
No Proof Insurance	5,022
Accident	1,241
Support Order	4,441
Underage 21 Driver Fails to Complete Driver Improvement Course	538
Total Reinstatements	50,303
Miscellaneous	
Ignition Interlock Permits Authorized	4,151
Employment Driving Permits Issued	102
Medical Hardship Permits Issued	3
Traffic Violation Convictions	147,915

Summary

The Driver Licensing Services Division ensures persons who meet Nebraska's identification and licensing requirements are issued a permit, operator license or commercial driver license, and individuals who meet the identification requirements set forth in state statute are issued a State ID Card. It is our mission to have exceptional employees deliver accurate, secure, and innovative services.

DRIVER LICENSING SERVICES DIVISION

Goals

- Reduce wait times at Driver Licensing Offices.
- Implement a Lobby Management and Drive Test Appointment System.
- Add the ability to renew and obtain a replacement Commercial Driver's License (CDL) online.
- Expand the use of electronic road test tablets to CDL third party examiners when administering CDL skills tests.
- Write a Request for Proposal and go out to bid for a new Driver Licensing System containing photo capture, electronic testing and document issuance.
- Open a Driver Licensing Service Center in the Omaha/Papillion Metro Area in 2018, which would include accepting payment for driver licensing fees and issuing temporary documents. Currently the County Treasurers handle this responsibility in all 93 counties.

Accomplishments

- Divisional personnel continued to work on writing a Request for Proposal for a new Driver Licensing System.
- A new Lobby Management System was implemented on June 13, 2017 in the Lincoln, Omaha and Papillion offices. We expect to implement a drive test appointment system for applicants visiting those offices for service in April 2018.
- The Commercial Driver's License (CDL) online renewal application was deployed on November 15, 2017. 242 individuals renewed their CDL or obtained a replacement CDL between November 7, and December 31, 2017 using this online service.
- Staff processed 661,880 applicants in 97 driver licensing offices statewide. 63,350 individuals used the DMV online application to obtain new and replacement permits, licenses and state identification cards, including CDLs, without visiting a driver licensing office.
- Compliance Officers audited 35 CDL Third Party Testers (companies) and observed 178 skills tests being administered by third party examiners (112 overtly and 66 covertly); 29 Driver Training Schools and 38 DMV approved Driver Safety Courses were audited.
- A site for the Omaha/Papillion Metro Driver Licensing Service Center was chosen at 4502 Maass Road, Bellevue, Nebraska. The DMV anticipates its opening on April 30, 2018.

The Department sent out 225,114 driver license renewal notices.

2017 DMV Annual Report

- Nine providers were certified by DMV to offer Motorcycle Safety Education Training, employing 67 certified instructors. A total of 1,754 applicants participated in motorcycle rider training courses. 1,419 individuals successfully completed the training.
- 857 applicants were re-examined to ensure they were capable of safely operating a motor vehicle. Of those applicants, 10% retained their license, and 90% had their license cancelled.
- Partnered with the Nebraska Commission for the Deaf and Hard of Hearing to produce an instructional video for online driver license renewal.
- Worked cooperatively with the Department of Correctional Services on a pilot project to develop a process by which an inmate can acquire a state identification card or a replacement driver license prior to leaving the facility. Forty-six inmates received a document during the pilot project. The program will be expanded to other locations in 2018.

65,744 postcards were sent out to individuals who had moved, but not changed their address with the DMV.

15,456 (24%) individuals changed their address as a result of receiving the postcard.



DRIVER LICENSING SERVICES STATISTICS

Numbers represent applicants processed, not documents issued An additional 80,941 applicants were issued licenses and State ID Cards online

TOTAL APPLICANTS PROCESSED IN 2017	880
Commercial Driver License (Class A, B & C) Class A New 10 Class A Renewal 15 Class B New 4 Class B Renewal 3 Class C New Class C Renewal	,631 ,797 ,592 346
Restricted Commercial Driver License (Class B & C) New	
Commercial Learner's Permit (CLP)	,046
Seasonal Permits	.394
Operator's License (Class O) New	
Motorcycle License (Class M) NewRenewal	
Motorcycle Endorsement	
State Identification Cards	,396
Learner's Permits 55 Class O 55 Class M 2 LPE (School Learner's Permit) 9	,515
School Permits 6 School Bus Permits 8 Farm Husbandry Permits (Tractor)	,355
Miscellaneous Reinstatements/cancellations	857 ,603 ,519 971 561 5,499

2017 DRIVER LICENSING SERVICES DOCUMENT TYPES

Document Type/Class	Min. Age	Renewal Times	Renewal Information	Involved Issuance	Replace- ment Issuance	Full Cost
Operator's License, Class O	17	Age 21, then every 5 yrs.	Must have held POP for 1yr, <3 pts on record	State/County	State/County	\$26.50 for 5 yr. license
Motorcycle License	17	Age 21, then every 5 yrs.	Must have held POP for 1yr, <3 pts. on record	State/County	State/County	\$26.50 for 5 yr. license
School Permit (SCP)	14	2 yrs.	Must have held LPE or LPD for 2 months Max age 16 and 3 months	State/County	State/County	\$10.50
Provisional Operator's Permit (POP)	16	None	Must have held LPE, SCP or LPD for 6 months < 3 pts on record Expires on 18 th birthday	State/County	State/County	\$17.50
Learner's Permit (LPD)	15	1 yr.		State/County	State/County	\$10.50
Learner's Permit (LPE)	14	3 mo.	Max age 16	State/County	State/County	\$10.50
Farm Husbandry Permit (Special)	13	3 yrs.	Max age 16	State	State	\$7.50
Farm Husbandry Permit (Temporary)	13	6 mos.	Max age 16	State	State	\$7.50
School Bus Permit	18	1 yr.	On birthday	State/County	State/County	\$7.50
Commercial Driver's License (CDL) Class B & C	18	21 st birthday, then every 5 years	Intrastate only, and must be eligible for operator's license.	State/County	State/ County	\$57.50
Commercial Driver's License (CDL) Class A	18	21 st birthday, then every 5 years	Intrastate only	State/County	State/ County	\$57.50
Commercial Driver's License (CDL) Class A,B,C	21	5 yrs.	Interstate	State/County	State/ County	\$57.50
Restricted CDL (RCDL)	18	21 st birthday, then every 5 years	Must have possessed operator's license for at least 1 year prior to issuance.	State/County	State/ County	\$57.50
Commercial Driver's License Permit (CDL)	18	6 mos.	Must be eligible for operator's license. 2 in 2 yrs.	State/County	State/ County	\$12.50
Seasonal Permit	18	21st birthday, then every 5 years	Must have possessed operator's license for at least 1 year prior to issuance.	State/County	State/ County	\$12.50
State Identification Card	0	21 st birthday, then every 5 yrs		State/County	State/ County	\$26.50

The above are also available in "replacement" format if lost.

2017 NEBRASKA LICENSED DRIVERS BY COUNTY Including Licensed Drivers with Permits

		Licensed				Licensed	
		Drivers	Total			Drivers	Total
	Licensed	with	Licensed		Licensed	with	Licensed
County	Drivers	Permits*	Drivers	County	Drivers	Permits*	Drivers
Adams	23,064	1,203	24,267	Jefferson	5,654	286	5,940
Antelope	5,062	241	5,303	Johnson	3,314	184	3,498
Arthur	328	25	353	Kearney	4,905	238	5,143
Banner	529	19	548	Keith	6,704	272	6,976
Blaine	397	19	416	Keya Paha	641	33	674
Boone	4,201	201	4,402	Kimball	2,849	121	2,970
Box Butte	8,502	424	8,926	Knox	6,487	311	6,798
Boyd	1,544	65	1,609	Lancaster	216,421	11,835	228,256
Brown	2,513	116	2,629	Lincoln	27,395	1,385	28,780
Buffalo	34,583	1,796	36,379	Logan	610	35	645
Burt	5,450	277	5,727	Loup	523	24	547
Butler	6,298	385	6,683	Madison	25,448	1,234	26,682
Cass	20,122	1,108	21,230	McPherson	365	32	397
Cedar	6,687	358	7,045	Merrick	5,893	356	6,249
Chase	2,976	174	3,150	Morrill	3,613	215	3,828
Cherry	4,476	205	4,681	Nance	2,743	128	2,871
Cheyenne	8,117	378	8,495	Nemaha	5,032	283	5,315
Clay	4,788	265	5,053	Nuckolls	3,506	156	3,662
Colfax	6,754	459	7,213	Otoe	11,852	615	12,467
Cuming	6,784	395	7,179	Pawnee	2,029	91	2,120
Custer	8,649	464	9,113	Perkins	2,258	133	2,391
Dakota	14,718	923	15,641	Phelps	7,125	382	7,507
Dawes	5,949	277	6,226	Pierce	5,666	336	6,002
Dawson	17,586	1,180	18,766	Platte	25,344	1,417	26,761
Deuel	1,555	64	1,619	Polk	4,076	248	4,324
Dixon	4,318	268	4,586	Red Willow	8,269	398	8,667
Dodge	26,705	1,351	28,056	Richardson	6,298	263	6,561
Douglas	387,403	19,190	406,593	Rock	1,157	54	1,211
Dundy	1,483	70	1,553	Saline	9,264	539	9,803
Fillmore	4,510	249	4,759	Sarpy	128,389	7,510	135,899
Franklin	2,452	114	2,566	Saunders	16,272	939	17,211
Frontier	1,993	97	2,090	Scotts Bluff	27,566	1,397	28,963
Furnas	3,740	211	3,951	Seward	12,465	707	13,172
Gage	16,519	788	17,307	Sheridan	3,908	175	4,083
Garden	1,606	67	1,673	Sherman	2,302	128	2,430
Garfield	1,454	82	1,536	Sioux	984	42	1,026
Gosper	1,538	85	1,623	Stanton	4,444	266	4,710
Grant	529	28	557	Thayer	4,145	201	4,346
Greeley	1,808	82	1,890	Thomas	553	26	579
Hall	43,570	2,636	46,206	Thurston	4,032	126	4,158
Hamilton	7,453	451	7,904	Valley	3,329	167	3,496
Harlan	2,699	116	2,815	Washington	15,921	911	16,832
Hayes	728	27	755	Wayne	5,882	290	6,172
Hitchcock	2,212	100	2,312	Webster	2,729	126	2,855
Holt	8,026	375	8,401	Wheeler	650	29	679
Hooker	594	30	624	York	10,581	523	11,104
Howard	5,024	285	5,309	Total	1,377,589	72,890	1,450,479

^{*}Includes all permits (LPE,LPD,SCH,POP)

NEBRASKA LICENSED DRIVERS BY TYPE OF LICENSE/PERMIT - 2017

		_		Commercial Driver's License			Learne	r's Permit						
Age	Operator's License - Class O	Operator's License - Class O/ Motorcycle Class M	Motor- cycle License / Class M	CDL A	CDL B	CDL C	CDL A & Class M	CDL B & Class M	CDL C & Class M	for School LPE	for POP, Class O & Class M & LPD	School Learner's Permit / SCP	Provisional Operator's Permit / POP	Total Licensed Drivers
14	0	0	0	0	0	0	0	0	0	976	0	1,729	0	2,705
15	0	0	0	0	0	0	0	0	0	89	9,574	4,479	0	14,142
16	0	0	0	0	0	0	0	0	0	0	6,905	0	14,972	21,877
17	1,015	33	0	0	0	0	0	0	0	0	3,326	0	18,807	23,181
18	18,962	181	1	15	5	0	2	0	0	0	1,840	0	0	21,006
19	21,494	265	1	59	26	0	7	5	0	0	1,130	0	0	22,987
20	22,020	357	2	121	47	0	17	3	0	0	820	0	0	23,387
21	20,751	526	1	194	61	1	30	10	0	0	765	0	0	22,339
22	22,143	640	0	313	83	5	43	14	1	0	559	0	0	23,801
23	23,228	810	1	398	96	4	60	11	0	0	495	0	0	25,103
24	24,546	886	0	511	133	6	94	17	3	0	462	0	0	26,658
25 to 29	118,479	5,827	0	3,609	975	84	874	170	5	0	1,999	0	0	132,022
30 to 34	113,088	6,724	0	4,588	1,122	111	1,263	214	15	0	1,371	0	0	128,496
35 to 39	105,939	6,753	1	5,282	1,291	123	1,503	284	16	0	768	0	0	121,960
40 to 44	89,547	6,828	1	5,138	1,270	105	1,620	328	17	0	497	0	0	105,351
45 to 49	89,015	8,112	1	5,268	1,458	107	1,884	402	17	0	427	0	0	106,691
50 to 54	90,180	9,096	3	5,643	1,625	149	2,414	452	32	0	309	0	0	109,903
55 to 59	100,760	10,633	3	6,581	1,921	211	2,945	575	32	0	254	0	0	123,915
60 to 64	95,209	9,354	0	5,697	1,671	199	2,326	492	38	0	174	0	0	115,160
65 to 69	84,893	6,668	0	4,105	1,120	117	1,351	315	32	0	86	0	0	98,687
70 to 74	62,964	3,887	1	2,395	605	79	678	107	13	0	34	0	0	70,763
75 to 79	44,502	1,824	0	1,200	335	31	249	39	11	0	15	0	0	48,206
80 to 84	31,638	914	0	499	121	12	71	14	1	0	12	0	0	33,282
85 to 89	19,409	357	0	113	19	1	18	1	0	0	16	0	0	19,934
90 to 94	7,665	96	0	16	3	0	1	0	0	0	0	0	0	7,781
95 to 99	1,068	7	0	1	0	0	0	0	0	0	0	0	0	1,076
100 & Over	65	1	0	0	0	0	0	0	0	0	0	0	0	66
Total	1,208,580	80,779	16	51,746	13,987	1,345	17,450	3,453	233	1,065	31,838	6,208	33,779	1,450,479

Nebraska School Permit Drivers by County 2017

County	Permits	County	Permits
Adams	116	Jefferson	68
Antelope	62	Johnson	42
Arthur	10	Kearney	46
Banner	2	Keith	46
Blaine	4	Keya Paha	9
Boone	40	Kimball	20
Box Butte	32	Knox	81
Boyd	22	Lancaster	338
Brown	25	Lincoln	154
Buffalo	151	Logan	5
Burt	59	Loup	8
Butler	76	Madison	111
Cass	169	McPherson	4
Cedar	83	Merrick	86
Chase	51	Morrill	30
Cherry	52	Nance	29
Cheyenne	36	Nemaha	50
Clay	52	Nuckolls	53
Colfax	57	Otoe	90
Cuming	100	Pawnee	20
Custer	120	Perkins	24
Dakota	69	Phelps	48
Dawes	16	Pierce	97
Dawson	108	Platte	125
Deuel	7	Polk	63
Dixon	73	Red Willow	45
Dodge	98	Richardson	58
Douglas	492	Rock	16
Dundy	11	Saline	64
Fillmore	81	Sarpy	405
Franklin	26	Saunders	198
Frontier	23	Scotts Bluff	91
Furnas	36	Seward	109
Gage	118	Sheridan	51
Garden	10	Sherman	35
Garfield	15	Sioux	11
Gosper	21	Stanton	58
Grant	4	Thayer	59
Greeley	28	Thomas	9
Hall	94	Thurston	28
Hamilton	107	Valley	46
Harlan	30	Washington	128
Hayes	10	Wayne	42
Hitchcock	24	Webster	35
Holt	84	Wheeler	12
Hooker	6	York	59
Howard	92	Total	6,208

DRIVER AND VEHICLE RECORDS DIVISION

Goals

- Maintain the Nebraska Motor Vehicle Insurance Database.
- Manage the Electronic Lien and Title Program (ELT).
- Administer the state's license plate program including inventory control of 81 types of license plates; design, approve, and issue specialty license plates.
- Print and mail over 2.2 million registration renewal notices annually.
- Administer over 195,000 handicap parking permits.
- Utilize the facial recognition process to identify and review potential matches to determine if additional investigation is required prior to driver license or state identification document issuance.

Summary

Driver and Vehicle Records (DVR) oversees multiple programs including the statewide Vehicle Title and Registration System (VTR), the associated online services, and the motor vehicle functions performed by the county treasurers. VTR is used by all 93 counties for issuance of titles and registrations and collection of the fees and taxes due for over 2.5 million motor vehicles. Over \$710 million was collected through VTR in 2017 which was distributed to over 1,200 local and state agencies.

DVR is responsible for oversight and access to the database which maintains the records of 1.5 million licensed drivers and state ID card holders.

The DVR Fraud Unit performs investigative work relating to vehicle title and registration fraud, driver license fraud, and odometer fraud. Motor Vehicle Fraud Investigators are certified Nebraska Law Enforcement Officers commissioned as Deputy State Sheriffs.


Accomplishments

- VTR Modernization Request for Proposal published; six proposals received and scored; Intent to Award issued to Fast Enterprises on September 8, 2017.
- Approved approximately 51,000 new specialty plate applications; 83% requested via online service.
- Arrested 60 individuals for motor vehicle related fraudulent activities.
- DVR Help Desk staff provided technology and business support for county officials and the general public.

- Offered for purchase seven new specialty plates including: Choose Life, Native American Cultural Awareness and History, and an additional five branches of the military for Military Honor (Air Force Reserve, Army Reserve, Coast Guard Reserve, Marine Reserve, Navy Reserve).
- Ordered and managed inventory of over 4.5 million license plates as part of 2017 statewide license plate reissuance process.
- Implemented option for owners to display one license plate on passenger vehicles upon payment of \$100 annual fee and display of one-plate decal.

- Implemented Public Power District permanent license plate program.
- Changed plate numbering schemes for farm vehicles registered in Douglas, Sarpy, and Lancaster Counties. Changed plate numbering schemes for farm and commercial license plates issued in the 90 non-alpha numeric counties. The purpose of which was to reduce duplication of plate numbers.
- Implemented the Classic Motor Vehicle title issuance process for vehicles originally manufactured more than 30 years prior to application for title which have not had a major component part replaced and the current Nebraska-based owner does not hold a certificate of title.

Staff responded to 105,991 phone calls.



2017 Specialty and Organizational Plates

r			Organizational	- 10.000	
	Туре	Qualifi- cations?	Plate Format	Initial/ Annual Fee	Fee Distribution
NESSAGE	Message	No	Up to 7 characters selected by applicant	\$40	75% DMV Cash Fund 25% Highway Trust Fund
HUSKERS	Husker Message	No	Up to 7 characters selected by applicant	\$70	57% Highway Trust Fund 43% DMV Cash Fund
NEBRASKA = 123	Husker Numeric	No	Up to 7 characters assigned by DMV i.e. 1234	\$70	57% Highway Trust Fund 43% DMV Cash Fund
NEBRASKA 150 NE 150 VIII/MINAACOO SACSII7	NE 150 Message	No	Up to 7 characters selected by applicant	\$70	57% NE 150 Sesquicen- tennial Plate Proceeds Fund 43% DMV Cash Fund
NEBRASKA 150 11100	NE 150 Numeric	No	Up to 7 characters assigned by DMV i.e. 123AB	\$70	85% NE 150 Sesquicentennial Plate Proceeds Fund 15% DMV Cash Fund
NEBRASKA BGCAT Martin Lin Conserum 30	Mountain Lion Conservation Message	No	Up to 5 characters selected by applicant	\$40	75% Game & Parks Commission Education Fund 25% DMV Cash Fund
NEBRASKA 123AB	Mountain Lion Conservation Numeric	No	5 characters assigned by DMV i.e. 123AB	\$5	100% Game & Parks Commission Education Fund
NEBRASKA = AWARE	Breast Cancer Awareness Message	No	UP to 5 characters selected by applicant	\$40	75% DMV Cash Fund 25% Highway Trust Fund
NEBRASKA = 123AB	Breast Cancer Awareness Numeric	No	5 characters assigned by DMV i.e. 123AB	\$0	
NEBRASKA NTVAM NURASKAS EIRST PROFILE	Native American Cultural Awareness and History Message	No	UP to 5 characters selected by applicant	\$40	75% Native American Scholarship and Leadership Fund 25% DMV Cash Fund
123AB	Native American Cultural Awareness and History Numeric	No	5 characters assigned by DMV i.e. 123AB	\$5	100% Native American Scholarship and Leadership Fund
LIFE1	Choose Life Message	No	UP to 5 characters selected by applicant	\$40	75% Health and Human Services Cash Fund 25% DMV Cash Fund
123AB	Choose Life Numeric	No	5 characters assigned by DMV i.e. 123AB	\$5	100% Health and Human Services Cash Fund

2017 DMV Annual Report

	Туре	Qualifi- cations?	Plate Format	Initial/ Annual Fee	Fee Distribution
				7	
NEBRASKA = MESSAGE	Special Interest Message	Yes	Up to 7 characters selected by applicant	\$50	50% Highway Trust Fund 50% DMV Cash Fund
NEBRASKA = 123AB	Special Interest Numeric	Yes	Up to 7 characters assigned by DMV i.e. 123AB	\$50	50% Highway Trust Fund 50% DMV Cash Fund
NEBRASKA = 123AB	Organizational* Creighton University Numeric	No	5 characters assigned by DMV i.e. 123AB	\$70	85% Highway Trust Fund 15% DMV Cash Fund
123AB	Organizational* Union Pacific Railroad Museum Numeric	No	5 characters assigned by DMV i.e. 123AB	\$70	85% Highway Trust Fund 15% DMV Cash Fund
123ÅB	Organizational* Nebraska Serious Injury & Line-of-Duty Death Response Team Numeric	No	5 characters assigned by DMV i.e. 123AB	\$70	85% Highway Trust Fund 15% DMV Cash Fund
NEBRASKA = 123AB	Organizational* Greater Omaha Chamber of Commerce Numeric	No	5 characters assigned by DMV i.e. 123AB	\$70	85% Highway Trust Fund 15% DMV Cash Fund
NEBRASKA = 123AB	Organizational* University of Nebraska- Omaha Numeric	No	5 characters assigned by DMV i.e. 123AB	\$70	85% Highway Trust Fund 15% DMV Cash Fund
NEBRASKA DELSS 123AB NE DICKS OF COLUMN 1	Organizational* Ducks Unlimited Numeric	No	5 characters assigned by DMV i.e. 123AB	\$70	85% Highway Trust Fund 15% DMV Cash Fund
123AB Growing Nebraska	Organizational* Nebraska Corn Growers Association Numeric	No	5 characters assigned by DMV i.e. 123AB	\$70	85% Highway Trust Fund 15% DMV Cash Fund
123AB	Organizational* Omaha Henry Doorly Zoo & Aquarium	No	5 characters assigned by DMV i.e. 123AB	\$70	85% Highway Trust Fund 15% DMV Cash Fund
123AB THE BEEF STATE	Organizational* NE Cattlemen Research and Education	No	5 characters assigned by DMV i.e. 123AB	\$70	85% Highway Trust Fund 15% DMV Cash Fund
MY 123AB	Organizational* Planned Parenthood of the Heartland	No	5 characters assigned by DMV i.e. 123AB	\$70	85% Highway Trust Fund 15% DMV Cash Fund
123AB	Organizational* Sammy's Superheroes	No	5 characters assigned by DMV i.e. 123AB	\$70	85% Highway Trust Fund 15% DMV Cash Fund

2017 DMV Annual Report

	Туре	Qualifi- cations	Plate Format	Initial/ Annual Fee	Fee Distribution
NEBRASKA AST NEBRASKA NE	Amateur Radio Numeric	Yes	Call sign assigned by FCC	\$5	100% Highway Trust Fund
HONOR SETU - SMITES STATES AMEN	Military Honor Message**	Yes	Up to 5 characters selected by applicant	\$40	75% Veteran Cemetery Cash Fund 25% DMV Cash Fund
123AB	Military Honor Numeric**	Yes	5 characters assigned by DMV i.e. 123AB	\$5	100% Veteran Cemetery Cash Fund
FALLEN HERO HERO GOLD STAR FAMILY	Gold Star Family Message	Yes	Up to 5 characters selected by applicant	\$40	75% Veteran Cemetery Cash Fund 25% DMV Cash Fund
NEBRASKA FALLEN HERO 123AB GOLD STAR FAMILY-	Gold Star Family Numeric	Yes	5 characters assigned by DMV i.e. 12345	\$5	100% Veteran Cemetery Cash Fund
NEBRASKA 12345 Purple Heart Combat Wounded	Purple Heart Numeric	Yes	Up to 5 characters assigned by DMV i.e. 1234	\$0	
NEBRASKA PEARL HARBOR SURVIVOR 123	Pearl Harbor Survivor Numeric	Yes	Up to 5 characters assigned by DMV i.e. 1234	\$0	
NEBRASKA 12345	Ex-Prisoner of War Numeric	Yes	Up to 5 characters assigned by DMV i.e. 1234	\$0	
NEBRASKA 12345	Disabled American Veteran Numeric	Yes	Up to 5 characters assigned by DMV i.e. 1234	\$0	

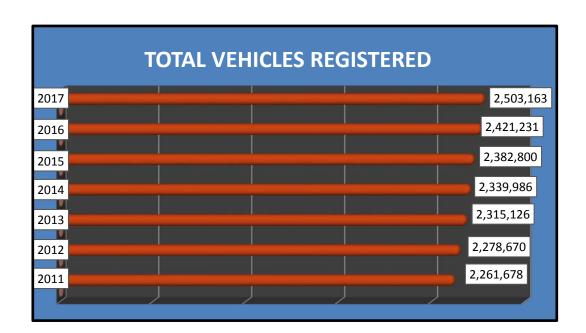
^{*250} prepaid applications from a certified non-profit organization required to initiate plate production
**Available for six branches of the military (Air Force, Army, Coast Guard, Marines, National Guard, Navy)

DRIVER AND VEHICLE RECORDS STATISTICS – 2017^{2017 DMV Annual Report}

DRIVER AND VEHICLE RECORDS STATISTICS - 2017	
Driver Licenses Issued	326,992
Driver Permits Issued	79,427
Identification Cards Issued	32,908
Replacement Licenses/Permits Issued	98,815
TOTAL Driver License/Permits/ID Cards Issued	538,142
Driving Records Processed In-house	5,207
Driving Records Processed Online	1,037,356
TOTAL Driving Records Processed	1,042,563
Surrendered Licenses Processed	24,930
Military Letters Processed	190
Monies receipted from the sale of vehicle record information – In-house	\$131,732.42
Monies receipted from the sale of vehicle record information – Online	\$550,414.00
Monies receipted from driver record monitoring service	\$455,917.14
Monies receipted from driver header records	\$21,667.05
Message	6,834
Spirit	4,342
Gold Star Family	32
Organizational	4,279
Special Interest	534
Mountain Lion Conservation	21,400
Breast Cancer Awareness	4,104
Sample	109
Military Honor	8,061
Sesquicentennial (NE 150)	717
Amateur Radio	85
Disabled American Veteran	188
Ex-Prisoner of War	1
Purple Heart	61
Handicapped	662
Handicapped Renewals	6,739
TOTAL Specialty Plate Applications Approved	51,409
Registration Renewals Processed Online	263,654
Number of Motor Vehicle Registration Renewal Notices sent via mail	2,236,277
Number of Motor Vehicle Registration Renewal Notices sent via e-notice	7,076
Repossession	52
Transporter	908
Boat Dealer Trailer	102
Film Vehicle	0
Motorcycle Antique	49
Motorcycle Vintage	15
Passenger Antique	702
Passenger Vintage	792
TOTAL Registrations Issued by DVR Staff	2,620
Bonded Titles Issued	264
Titles Issued by DMV	1,748
Duplicate Titles Issued Statewide	55,819
Original Titles Issued Statewide	736,541
Titles Marked with a Junked Status	68,176
Liens Noted by ELT Non-Participating Lenders	177,531
Liens Noted by ELT Participating Lenders	57,372
Number of Participating Lenders as of 12/31/2017	1,469
Vehicle Identification Number Plates Issued	240
Hull Identification Number Plates Issued	54
Handicap Permits Issued	32,292
La contraction to the contraction of the contractio	J-1-72

FRAUD UNIT STATISTICS

Facial Recognition Potential Matches Reviewed	179,730
Facial Recognition Queries Processed	251
Threat Assessment Cases Initialed	8
Criminal Cases Initiated	416
Arrests	60



TOTAL VEHICLES REGISTERED IN 2017

2,503,163

Low Speed Vehicle	PASSENGER		TRAILER	
Mateographic 9	Regular	1,115,665	Utility	184,59
Non-Resident 5,867	Low Speed Vehicle	23	Farm	81,68
Thinky Day 4.2 Pole & Reel International February Febr	Autocycle	9	Fertilizer	20,94
Imanicage 6,361	Non-Resident	5,867	Commercial	38,20
Image	Thirty Day	42	Pole & Reel	19
Image		6,361	Public Power	82
Initinge				20
Message Commercial		13,418	Farm Semi	7,30
Ministry Honor Commercial			Message Commercial	·
19 Mountain Lino Commercial 2				
rear Harbor Survivor 2 Organizational Commercial solutions and solutions are considered as a spirit Commercial solution and solutions are considered as a spirit Commercial solution and solutions are considered as a spirit commercial solution and solutions are considered as a spirit form and solution and solutions are considered as a spirit form and solutions are considered as				
Purple Heart				
Military Honor			·	
Military Honor 9,730 Military Honor Farm Parest Cancer 3,241 Mountain Lon Farm Message 35,136 Organizational Farm Message 35,136 Organizational Farm Message 2 Spirit Farm Message Farm Semi Mountain Lon Farm Message Farm Semi Mountain Lon 16,738 Organizational Farm Semi Spirit Farm Spi				
Mountain Lon Farm			-	
Wessage Autoorde 35,136 Organizational Farm Wessage Low Speed Vehicle 1 Message Farm Semi Wountain Lion 16,738 Organizational Farm Semi Spirit Farm Spirit Farm Semi Spirit Autoorde - Breast Cancer Uillity Paganizational 5,848 Message Utility VE 150 969 Military Honor Utility VE 150 969 Military Honor Utility VE 150 1,456 Mountain Lion Utility VORULE HOME Organizational Utility VECTAL 1,239,329 NE 150 Utility VERIFICATION Organizational Utility VERCEATIONAL 1,239,329 Apportioned Trailer Units VERIFICATIONAL 1,239,329 Apportioned Trailer Units 1 VERSEA SELF Propelled 1,250,329 Apportioned Trailer Units 1 VERSEA SELF-Propelled 1,151,329 Apportioned Trailer Units 1 Willtary Honor Recreational 1,132 Motorcycle Willtary Honor Recreational 1,135 Trailer Willta				
Message Autorycle 2 Spirit Farm Message Farm Semi Spirit Autorycle 1 Message Farm Semi Spirit Spi				
Message Low Speed Vehicle				
Mountain Lon 16,738				
Spirit Autocycle -	-		-	
Special Autocycle				
1,584 Message Utility West 50 599 Military Honor Utility Message Utility West 50 599 Military Honor Utility Model Honor Utility Model Honor Hono				
Military Honor Utility			·	
			-	
NE 150 Utility NOBBLE HOME				
WOBBILE HOME Organizational Utility self-Propelled 7,250 Apportioned Trailer Units 1. self-Propelled 1 DEALER seast Cancer Recreational 1 DEALER sold Star Recreational 1 Passenger dessage Recreational 113 Personal Use dessage Self-Propelled 165 Motorcycle dilitary Honor Recreational 135 Trailer dilitary Honor Self-Propelled 60 Snowmobile dountain Lon Self-Propelled 53 Repossession VE 150 Recreational 4 Transporter VE 150 Recreational 4 Transporter VE 150 Self-Propelled 2 TOTAL VE 150 Self-Propelled 2 TOTAL VE 150 Self-Propelled 1 Municipal 15ganizational Self-Propelled 1 Municipal 15ganizational Self-Propelled 50 State 15ganizational Self-Propelled 50 State 15ganit Recreational 2 County <			Mountain Lion Utility	
Sprint Utility Series Sprint Utility Series Sprint Utility Series Seri	TOTAL	1,239,329	NE 150 Utility	
Apportioned Trailer Units	MOBILE HOME		Organizational Utility	
Streast Cancer Recreational 12 TOTAL 48	Recreational	40,907	Spirit Utility	
DEALER Gold Star Recreational 1 Passenger 1 Passen	Self-Propelled	7,250	Apportioned Trailer Units	119,8
DEALER Gold Star Recreational 1 Passenger 1 Passen	Breast Cancer Recreational	12		454,1
Passenger Personal 1	Breast Cancer Self-Propelled	1		
Message Recreational 113	-			14,3
Wessage Self-Propelled 165 Motorcycle Willtary Honor Recreational 135 Trailer Willtary Honor Recreational 60 Snowmobile Mountain Lon Recreational 123 Boat Dealer Trailer Mountain Lon Self-Propelled 53 Repossession NE 150 Recreational 4 Transporter VE 150 Self-Propelled 2 TOTAL Tognalizational Recreational 6 GOVERNMENT Organizational Self-Propelled 11 Municipal Spirit Self-Propelled 22 County Spirit Self-Propelled 50 State TOTAL 48,915 School District RICK Municipal Motorcycle Sommercial 376,316 County Motorcycle Sam 162,098 State Motorcycle Non-Resident Commercial 1,132 TOTAL Non-Resident Self-Propelled 1,471 Non-Resident Public Power 1,471 Non-Resident Public Power 1,471 Non-Resident Soil & Water <td></td> <td></td> <td></td> <td>5</td>				5
Willitary Honor Recreational 135				3
Military Honor Self-Propelled 60 Snowmobile Mountain Lion Recreational 123 Boat Dealer Trailler Mountain Lion Self-Propelled 53 Repossession Self-Propelled 54 Transporter Self-Propelled 2 ToTAL Transporter Self-Propelled 2 ToTAL Transporter Self-Propelled 11 Municipal Municipal Motorcycle Municipal Motorcyc	-		·	6
Mountain Lion Recreational 123 Boat Dealer Trailer				0
Mountain Lion Self-Propelled 53 Repossession				1
ME 150 Recreational 4				
NE 150 Self-Propelled 2	·			
Organizational Recreational 6 GOVERNMENT Organizational Self-Propelled 11 Municipal Spirit Recreational 22 County Spirit Self-Propelled 50 State TOTAL 48,915 School District TRUCK Municipal Motorcycle Commercial 376,316 County Motorcycle Farm 162,098 State Motorcycle Non-Resident Commercial 1,132 TOTAL Non-Resident Commercial 383 MOTORCYCLE Winitruck 199 Regular ! Public Power 1,471 Non-Resident Public Power 1,471 Non-Resident Special Mobile Equipment (SME) 1,087 Antique Farm Semi - Tractor/Trailer 15,231 Vintage 10% Reduction 272 Breast Cancer Breast Cancer Commercial 46 Message Gold Star Commercial 46 Message Military Honor Commercial 5,693 Mountain Lion Mountain Lion Commercial <td></td> <td></td> <td></td> <td>1,3</td>				1,3
Organizational Self-Propelled 11 Municipal Spirit Recreational 22 County Spirit Self-Propelled 50 State TOTAL 48,915 School District MUNICIDAL Motorcycle Municipal Motorcycle Commercial 376,316 County Motorcycle Farm 162,098 State Motorcycle Non-Resident Commercial 1,132 TOTAL Local 383 MOTORCYCLE Wintruck 199 Regular Public Power 1,471 Non-Resident Special Mobile Equipment (SME) 1,087 Handicap Soil & Water 387 Antique Farm Semi - Tractor/Trailer 15,231 Vintage 10% Reduction 272 Breast Cancer Breast Cancer Commercial 204 Gold Star Gold Star Commercial 46 Message Message Commercial 10,539 Military Honor Mullitary Honor Commercial 5,693 Mountain Lion No Espirit Serim 5				17,4
Spirit Recreational 22	-			
Spirit Self-Propelled So				16,3
TOTAL 48,915 School District Municipal Motorcycle Commercial 376,316 County Motorcycle State			·	12,3
Municipal Motorcycle	Spirit Self-Propelled	50	State	10,7
Commercial 376,316 County Motorcycle Carm 162,098 State Motorcycle Carm 162,098 State Motorcycle Carm 162,098 Carm 162,098 Carm	TOTAL	48,915	School District	9,2
State Motorcycle	TRUCK		Municipal Motorcycle	
Non-Resident Commercial 1,132	Commercial	376,316	County Motorcycle	
Motor Moto	arm	162,098	State Motorcycle	
Motor Moto	Non-Resident Commercial	1,132	TOTAL	48,6
Minitruck 199 Regular	Local		MOTORCYCLE	
Public Power 1,471 Non-Resident Special Mobile Equipment (SME) 1,087 Handicap Soil & Water 387 Antique Farm Semi - Tractor/Trailer 15,231 Vintage 10% Reduction 272 Breast Cancer Breast Cancer Commercial 204 Gold Star Breast Cancer Commercial 46 Message Message Commercial 10,539 Military Honor Military Honor Commercial 5,693 Mountain Lion Mountain Lion Commercial 3,545 NE 150 NE 150 Commercial 217 Organizational NE 150 Commercial 1,950 Spirit Spirit Commercial 4,993 TOTAL Breast Cancer Farm 16 BUS Gold Star Farm 5 Non-Commercial Wessage Farm 1,919 School Willitary Honor Farm 492 Commercial Wountain Lion Farm 239 Non-Resident WE 150 Farm 31 Local Organizational Farm 650	Minitruck	199	Regular	50,0
Special Mobile Equipment (SME) 1,087 Handicap 387 Antique 5018 Water 15,231 Vintage 1008 Reduction 272 Breast Cancer Gold Star Gold Star Commercial 46 Message Military Honor Military Honor Commercial 10,539 Military Honor Mountain Lion Commercial 217 Organizational Commercial 218 Spirit Commercial 493 Mountain Lion Message Farm 106 Message Mountain Lion Message Farm 1,919 School Military Honor Farm 492 Commercial Mountain Lion Farm 1,886 Breast Cancer Non-Commercial Military Honor Local Military Honor Commercial Mountain Lion Farm 1,886 Message Commercial Military Honor Commercial Military Honor Local Military Honor Commercial Military Honor Local Military Honor Commercial Military Honor Commercial Military Honor Commercial Military Honor Commercial Military Honor Local Military Honor Commercial Mountain Lion Minitruck 1 Mountain Lion Minitruck 1 Mountain Lion Minitruck 1 Mountain Lion Minitruch Apportioned Power Units 5 NOWMOBILE				3
Soil & Water Soil				
Farm Semi - Tractor/Trailer 15,231 Vintage 10% Reduction 272 Breast Cancer 30 Breast Cancer Farm 30 Breast Cancer Farm 31 Breast Cancer 50 Breast 50 Breast Cancer 50 Breast 50 Br			·	6
Breast Cancer Commercial Breast Cancer				0
Gold Star Gold Star				
Message Mess				
Message Commercial 10,539 Military Honor Military Honor Commercial 5,693 Mountain Lion Mountain Lion Commercial 3,545 NE 150 NE 150 Commercial 217 Organizational Organizational Commercial 1,950 Spirit Spirit Commercial 4,993 TOTAL 9 Breast Cancer Farm 16 BUS 9 Gold Star Farm 5 Non-Commercial 9 Non-Commercial 9 Message Farm 1,919 School 9 Non-Resident 9 Non-Resident 9 Non-Resident 1 Non-Resident 1 Non-Resident 1 Non-Resident 1 Non-Resident Non-Resident <td></td> <td></td> <td></td> <td></td>				
Mountain Lion Commercial Mountain Lion Minitruck Mountain Lion Minitruc				2,3
Mountain Lion Commercial 3,545 NE 150 NE 150 Commercial 217 Organizational Organizational Commercial 1,950 Spirit Organizational Commercial 4,993 TOTAL Organizational Commercial 5,993 TOTAL Organizational Farm 16 BUS Organizational Farm 1,919 School Organizational Farm 492 Commercial Organizational Farm 239 Non-Resident Organizational Farm 31 Local Organizational Farm 1,886 Breast Cancer Non-Commercial Organizational Farm 650 Military Honor Non-Commercial Organizational Farm 1 Military Honor Non-Commercial Organizational Farm 1 Military Honor Commercial Organizational Farm 1 Military Honor Romanizational Organizational Farm 1 Military Honor Romanizational Organizational Farm 1 Military Honor Romanizational Organizational F				8
Section Sect				1
1,950 Spirit Sp				
Spirit Commercial 4,993 TOTAL 1				_
BUS Solid Star Farm 16 BUS Solid Star Farm 5 Non-Commercial Solid Star Farm 1,919 School Solid Star Farm 1,919 School Solid Star Farm 1,919 School Solid Star Farm 1,919 Solid Star Farm 1				2
Solid Star Farm Solid Star				54,8
Message Farm 1,919 School Military Honor Farm 492 Commercial Mountain Lion Farm 239 Non-Resident NE 150 Farm 31 Local Organizational Farm 1,886 Breast Cancer Non-Commercial Spirit Farm 650 Military Honor Non-Commercial Military Honor Local 1 Military Honor Commercial Mountain Lion Minitruck 1 Mountain Lion Non-Commercial Apportioned Power Units 39,810 TOTAL TOTAL SNOWMOBILE				
Military Honor Farm 492 Commercial				2,3
Mountain Lion Farm 239 Non-Resident	Message Farm	1,919		5
Section Sect	Ailitary Honor Farm	492	Commercial	1,1
Organizational Farm 1,886 Breast Cancer Non-Commercial Spirit Farm 650 Military Honor Non-Commercial Wilitary Honor Local 1 Military Honor Commercial Wountain Lion Minitruck 1 Mountain Lion Non-Commercial Apportioned Power Units 39,810 TOTAL TOTAL 5NOWMOBILE	Mountain Lion Farm	239	Non-Resident	
pirit Farm 650 Military Honor Non-Commercial Military Honor Local 1 Military Honor Commercial Mountain Lion Minitruck 1 Mountain Lion Non-Commercial Apportioned Power Units 39,810 TOTAL TOTAL 630,813 SNOWMOBILE	NE 150 Farm	31	Local	
Spirit Farm 650 Military Honor Non-Commercial Military Honor Local 1 Military Honor Commercial Mountain Lion Minitruck 1 Mountain Lion Non-Commercial Apportioned Power Units 39,810 TOTAL TOTAL 630,813 SNOWMOBILE	Organizational Farm	1,886	Breast Cancer Non-Commercial	
Military Honor Local 1 Military Honor Commercial Mountain Lion Minitruck 1 Mountain Lion Non-Commercial Apportioned Power Units 39,810 TOTAL TOTAL 5NOWMOBILE				
Mountain Lion Minitruck 1 Mountain Lion Non-Commercial Apportioned Power Units 39,810 TOTAL TOTAL 630,813 SNOWMOBILE				
Apportioned Power Units 39,810 TOTAL SNOWMOBILE SNOWMOBILE				
OTAL 630,813 SNOWMOBILE				4,0
				4,0
TOTAL				8

2017															TYPE												-	
COUNTY	NO.	Pass- enger	LSV	Handi cap	Am. Radio	Mobile Home	Tax Exmpt	Mess- age	Spirit	Org	Spec Int	NE 150	Mil Hnr	Mtn Lion	Brst Canc	PH Sur	Ex- POW	DAV	Prpl Hrt	Gold Star	Antiq/ Vntge	MC/ AC	Snw- mobl	Comm	Apport- ioned	Farm	Farm Semi	Mni Trk
ADAMS	14	18,233	1	135	23	1,094	246	1,062	465	107	31	16	228	157	93	-	1	24	19	4	29	1,040	1	7,957	-	2,201	308	5
ANTELOPE ARTHUR	26 91	4,055 231	-	15 2	10	355 21	- 9	211	79 1	56 1	- 3	- 4	38	- 33	14	-	-	- 8	- 5	- 1	- 20	299 10	- 6	2,045 67	- :	2,829 353	349	- 6
BANNER	85	408	-	1	2	51	-	13	7	7	1	1	2	17	3	-	-	-	2	-	-	26	-	64	-	671	27	-
BLAINE	86	258	-	-		35	1	19	9	7		1	3	1	-	-	-	-	-	-		16	1	53	-	448	1	-
BOONE	23 65	3,462	-	8	7	243	10	187	87 155	68 74	7 5	10	99	33	20	-	-	3 5	1	- 4	17	228	5	1,497		2,292	405	- 2
BOX BUTTE BOYD	63	6,509 1,299	-	43	1	616 107	18	282 41	155 13	- /4	-	10	8	45 8	18	-	-	-	1	- 4	48	595 110	- 27	3,913 462		2,016 982	91 26	-
BROWN	75	1,759	1	14	1	146	2	93	39	19	-	-	13	3	14	-	-	-	3	-	2	112	6	855	-	1,357	44	2
BUFFALO	9	27,864	2	142	31	1,452	205	1,315	555	182	27	31	409	217	59	-	-	39	26	11	55	1,441	4	12,194	-	3,468	415	6
BURT BUTLER	31 25	4,023 5,529	-	19 28	3	282 395	7	316 298	83 85	62 85	14	8	86 76	72 66	23 16	-	1	15 6	7	1	17 28	381 297	3	1,877 2,418		1,591 2,502	242 307	2
CASS	20	16,055	-	108	19	1,199	37	1,027	360	134	20	24	357	315	45	-	-	42	19	4	28	1,096	13	7,420		1,929	146	2
CEDAR	13	5,195	-	29	3	389	6	132	68	64	3	2	57	46	8	-	-	4	7	1	11	256	36	2,015	-	2,902	275	3
CHASE	72	2,163	-	17	1	221	3	193	61	25	1	7	12	18	3	-	1	3	-	-	2	157	-	1,452	-	1,633	193	2
CHERRY CHEYENNE	66 39	3,109 6,120	-	10 34	6	317 577	12 29	150 180	52 99	46 20	- 3	6	30 98	15 59	6	-	-	7	10	2	9 26	170 399	10	1,390 3,039	- :	2,609 1,691	55 160	1
CLAY	30	3,824	2	32	1	365	5	224	77	60	2	1	40	33	16	-	-	4	1	- 1	24	247	2	2,229		1,965	347	3
COLFAX	43	6,581	-	24	7	339	18	254	127	80	5	11	83	77	11	-	-	1	-	-	18	248	14	2,530	-	1,822	228	1
CUMING	24	5,740	-	17	2	350	23	230	75	134	7	4	137	60	10	-	-	5	11	-	14	263	15	2,422	-	2,574	130	1
CUSTER DAKOTA	70	6,550 13,298	-	28 89	12	624 431	30	344 274	105 183	80 35	3 5	4 8	78 108	29 158	14 31	-	1	15 3	6	2	- 22	412 519	7 39	2,690 4,701	- :	4,859 661	564 75	6 2
DAWES	69	4,313	-	39	15	378	36	140	33	18	1	6	48	46	13	1	1	7	6	1	6	333	22	1,985	-	1,462	32	-
DAWSON	18	14,927	-	61	4	804	35	557	261	143	1	7	226	61	25	-	1	11	12	-	29	630	-	6,579	-	3,180	72	7
DEUEL	78	1,219	-	13	-	114	10	43	14	17	-		18	1	3	-	-	3	2	-		84	-	741	-	690	49	- [
DIXON	35 5	3,817 22,049	1	16 135	35	253 1,142	5 61	150 1,138	51 375	15 175	16	1 14	42 413	43 372	10 59	-	-	37	23	- 4	8 65	172 1,271	21 7	1,465 8,797	- :	1,386 1,833	156 228	5 8
DOUGLAS	1	323,503	2	1,677	176	5,136	1,233	12,873	4,905	3,175	500	388	3,152	5,829	828	1	- 5	206	175	38	394	9,817	87	70,784		486	23	1
DUNDY	76	1,105	-	8	-	112	-	50	20	8	-	1	9	2	2		-	1	1	-	1	70	-	569	-	1,056	82	1
FILLMORE	34	3,469	-	24	5	293	4	201	60	53	5	5	58	55	21	-	-	20	4	1	26	227	5	1,903	-	2,057	398	7
FRANKLIN FRONTIER	50	1,825	-	18 10	-	164 147	15	78 74	64	38 25	-	1	37 19	30 10	3	-	-	6	2	-	10	102	2	805 676	-	1,667 1,654	205 165	1
FURNAS	60 38	1,518 3,088	-	27	- 5	304	15 23	131	11 46	42	- 2	1	34	19 18	5	-	-	- 5	1	-	12	103	-	676 1,689		1,469	194	1
GAGE	3	13,235	1	68	14	859	81	576	304	79	12	7	371	233	31	-	-	28	8	-	83	649	12	6,098	-	3,231	251	5
GARDEN	77	1,237	-	17	1	118	6	54	8	13	-	2	21	8	7	-	-	-	-	-	6	71	-	597	-	948	28	1
GARFIELD GOSPER	83 73	1,112 1,243	-	8	2	187 119	- 1	60 94	14 39	13 24	- 2	- 2	23 15	3 5	1	-	- 1	- 1	3	-	- 3	67 76	- 7	478 579	-	739 794	39 71	- 5
GRANT	92	305	-	2	-	46	-	30	5	6	- 2	- 2	15	-	1	-	-		1		-	12	2	164	-	436	17	-
GREELEY	62	1,498	-	4	2	121	5	79	28	13	-	1	10	8	6	-	-	-	4	3	4	79	1	623	-	1,176	125	2
HALL	8	36,927	-	182	22	1,621	226	1,615	751	206	68	27	419	302	112	-	-	38	18	6	86	1,649	2	15,518	-	2,338	326	4
HAMILTON HARLAN	28 51	5,816 2,187	- 1	33 14	7	434 172	11 3	320 96	163 45	51 37	15 4	8	141	53 21	18	-	1	8 5	9	9	31	402 163	-	2,853 969	-	2,126 1,434	353 180	1
HAYES	79	550	- 1	14	1	49	-	12	15	18	- 4	- 1	3	1	- 4	-	-	-	-	-	- 2	18	-	136		938	104	-
HITCHCOCK	67	1,759	-	15	1	163	4	51	16	26	3	1	7	7	-	-	-	1	1	-	-	145	-	1,045	-	1,073	21	2
HOLT	36	6,338	-	19	8	527	50	273	152	72	1	6	50	62	17	-	-	11	9	3	10	333	30	2,737	-	3,904	217	7
HOOKER	93	496	-	15	- 1	55	4	15	4	3	- 3	- 11	7	3	1 14	-	-		- 7	- 1	- 10	19	- 0	211		357	210	-
HOWARD JEFFERSON	49 33	4,159 4,436		15 28	8	385 353	64	277 219	79 101	54 52	4	11	93 57	79 59	14 10	-	-	7	4	2	28 18	225 255	7	1,959 2,342		2,037 2,004	218 150	- 4
JOHNSON	57	2,826	-	10	6	166	4	104	53	14	- 1	2	39	59	16	-	-	5	1	-	19	147	- 1	1,241	-	1,128	61	- 1
KEARNEY	52	3,961	-	27	6	315	26	200	108	64	2	6	53	45	16	-	-	6	4	2	22	289	1	2,011	-	1,926	363	1
KEITH	68	5,720	-	53	9	620	8	267	108	39	6	6	48	47	12	-	-	9	5	6	5	301	1	2,903	-	1,554	16	1
KEYA PAHA KIMBALL	82 71	473 2,155		19	1	45 238	- 1	28 72	7 30	16	1	1	44	42	5 13	-	-	- 4	5	2	1	27 125		136 1,047		701 910	18 96	2
KNOX	12	4,950	-	17	3	409	16	183	79	69	4	1	97	58	5	-	-	4	6	1	26	263	25	2,166	-	2,511	256	5
LANCASTER	2	168,194	1	901	262	4,356	444	7,778	3,540	814	245	220	2,552	6,279	712	-	1	289	114	19	1,014	6,208	43	43,934	-	3,155	204	4
LINCOLN	15 87	21,532	-	184	26	1,790	47	859	473 20	169	13	13	399	184	80	-	-	15	19	1	37	1,367	3	9,472	-	4,287	181 26	4
LOGAN	88	464 427	-	4	1	68 57	-	39 26	9	12	-	-	11	11	1	-	-	1	3	1	2	18 29	4	146 177		539 465	5	1
MADISON	7	20,505	1	83	18	1,200	207	858	552	112	23	13	320	276	73	-	-	11	17	5	112	1,169	30	9,232	-	2,268	293	2
MCPHERSON	90	278	-	4		27	-	14	2	5	-	-	5	5	-	-	-	-	1	-	1	16	-	50	-	417	5	-
MERRICK MORRILL	46 64	4,809 2,789	-	30 17	3	374 220	16 1	259 107	99 48	45 27	9	4	84 21	41	9 12	-	-	10	5 2	3	9 16	253 198	1	2,374 1.292	-	1,783 1,785	256 130	4
NANCE	58	2,789	1	13	3	188	10	177	48 54	23	- 1	1	36	31	4	-	-	1	1	5	5	119	-	985	- :	1,785	188	1
NEMAHA	44	3,943	-	45	4		17	144	66	33	5	4	93	81	20	-	-	9	-	4	15	264	1	1,757	-	1,363	143	1
NUCKOLLS	42	2,734	-	34	4	230	17	102	48	22	2	1	15	17	7	-	-	2	2	2	19	143	-	1,208	-	1,850	129	-
OTOE PAWNEE	11 54	9,873 1,688	-	55 9	12	558 121	15 6	397 82	127 27	55 12	16	18	212 38	201	24	-	-	10	9	2	44	549 78	- 7	4,134 779	-	2,152 1,038	106	1
PERKINS	74	1,691	-	12	2	184	1	102	83	26	1	-	41	2	2	-	-	2	3	-	4	93	-	922	- :	1,583	264	3
PHELPS	37	5,508	-	56	3	424	30	342	212	94	1	8	86	55	19	-	-	8	6	-	37	352	-	2,996	-	2,345	442	3
PIERCE	40	4,569	-	13	12	418	9	192	106	37	9	3	74	45	13	-	-	1 1 5	2		18	356	16	2,101	-	2,275	128	3
PLATTE POLK	10 41	20,733 3,375	-	79 15	13	1,159 307	65 9	946 227	408 100	156 74	6 5	14	316 43	264 36	75 8	-	- 1	15 14	14	7	53 10	932 175	29 4	9,334 1,500		3,235 1,877	528 261	2
RED WILLOW	48	6,305	-	45	5	507	30	199	90	55	5	4	50	31	12	-	-	5	7	1	12	488	2	3,600	- :	1,659	194	3
RICHARDSON	19	4,783	-	82	8	265	35	142	65	37	-	18	67	46	10	-	-	9	3	7	15	316	3	2,539	-	1,736	3	2
ROCK	81	775	-	1	3	95	2	32	17	14	-	-	9	10	1	-	-	-	-	-	4	57	2	310	-	972	31	1
SALINE	22 59	8,824 102,660	2	761	104	461 3,161	39 73	290 5,587	139 2,145	51 1,001	7 178	147	107 3,497	116 2,431	31 1,077	-	- 1	24 278	83	35	63 43	339 4,411	5 51	3,738 27,448		2,125 22	235 34	- 1
SAUNDERS	6	13,638	1	62	20	889	21	720	2,143	207	37	20	250	292	57	-	-	14	12	4	67	776	15	5,974		3,466	430	3
SCOTTS BLUFF	21	21,235	-	167	18	1,248	59	844	417	89	8	19	260	438	71	-	-	18	15	10	50	1,420	8	10,412	-	3,016	69	3
SEWARD	16	10,274	2	53	12	647	45	507	210	119	16	12	155	218	35	-	-	24	10	2	51	582	17	4,261	-	2,777	284	3
SHERIDAN SHERMAN	61 56	2,938 1,964	- 1	32 10	4	326 142	7 72	86 94	38 32	36 26	1	3	17 19	15 13	8	-	- 2	3	7	2	7	171 115	38	1,337 816		2,149 1,422	147 61	2 1
SIOUX	80	695	-	4	-	59	-	24	7	12	-	2	19	7	2	-	-	2	2	-	4	34	-	171	- :	1,422	8	2
STANTON	53	3,704	-	16	7	305	-	170	90	41	5	-	79	84	13	-	-	2	4	1	6	285	20	1,489		1,478	140	3
THAYER	32	3,225	-	27	4	241	16	129	68	67	4	2	52	41	7	-	-	6	2	-	28	158	-	1,686		1,852	289	7
THOMAS	89	416	-	17	1	150	7 20	36	112	7	1	-	21	10		-	-		- 4	- 2	1	29	- 6	134		459		1
THURSTON VALLEY	55 47	3,418 2,713	-	17 20	- 3	159 216	29 9	154 137	112 53	14 33	- 1	- 3	31 41	19 21	5 4	-	-	5 1	2	3	17	151 136	6	1,096 1,419		987 1,442	5 141	- 2
WASHINGTON	29	12,517	1	79	14	910	23	853	258	144	34	13	250	295	68	-	-	18	9	-	29	785	32	5,585		2,189	170	3
WAYNE	27	4,752	-	21	5	334	21	240	104	41	-	5	79	46	7	-	-	2	4	3	62	196	12	1,885	-	1,747	231	1
WEBSTER	45	2,179	-	11	2	184	3	96	51	32	1	1	29	14	8	-	-	1	2	1	7	87	-	1,074	-	1,377	192	6
WHEELER YORK	84 17	493 8,223	1	59	14	37 512	78	30 410	5 196	13 98	20	- 8	10 83	95	13	-	-	133	7	- 2	24	24 537	10	94 3,757	- :	686 2,352	53 312	1
STATE	17	31	-	-	-	-	-		-	-	-	-	-	-	-	-	-	-	-	-	16,994	1	7	3,737	39,810	-	-	-
		1,115,665	23	6,426	1,077	48,157	4,062	50,365	21,100	9,787	1,456	####	17,019	20,875	4,179	2	19	1,557	833	242	20,176	50,058	804	376,316			15,231	199

#NAME?												TRAILE	R						DEALER	2			GOVER	NMENT		
277+AD1:AY37	NO.	Local	Soil- Wtr	SME	10% Red.	Pub Pwr	Bus	Non- Res	Comm.	Utility	Farm	Semi	Fert- lizer	Pole Reel	Pub Pwr	Apport- ioned	Pass- enger	Per- sonal	MC	Trir	Tr/BT/ Rp/Snw	State	County	Muni- cipal	School District	2017 Total
ADAMS	14	14	6	4	-	-	114	3	1,214	3,260	1,211	401	567	1	-		265	-	8	24	-	-	180	307	215	41,274
ANTELOPE ARTHUR	26 91	-	- 8	24	H	-	- 1	- 1	326 13	1,564 81	1,286 237	145	237	-	-	-	- 31	- 3	- 1	- 3	-	- 1	148 15	152	120 12	14,500 1,088
BANNER	85	-	-	-	-	-	-	-	19	72	445	3	-	-	-	-	-	-	-	-	-	-	33	-	19	
BLAINE	86	-	- 2	4 11	2	-	1	-	20 173	33 990	363 1,197	114	274	- 3	-		38	1 5	- 2	- 3	-	-	40 97	1 112	29	
BOONE BOX BUTTE	23 65	- 8		14	2	-	1	1	526	1,911	1,049	114 36	256	2	-	-	27	2	- 2	1	-	-	94	165		11,711 18,733
BOYD	63	1	-	-	-	-	-	-	49	401	613	13	42	3	-	-	5	-	-	-			59	23	41	4,327
BROWN BUFFALO	75 9	- 6	7	19 65	45	-	3 157	- 12	189 1,204	622	797 1,814	34 386	130 470	5	-		38 334	13	- 6	30	-	-	103 243	72 369	_	6,524 62,142
BURT	31	3	1	-	- 45	-	11	- 12	1,204	1,313	655	28	261	1	-		42	-	1	6	-	-	87	132		
BUTLER	25	1	10	1	-	-	27	- 1	230	1,572	1,162	226	356	3	-	-	14	3	1	6	-	-	210	92		
CASS	20 13	1	14	5 13		-	54 13	218	470 237	4,738 1,713	694 1,183	47 73	15 84	3	-	-	246 34	- 5	1	7		-	199 105	193 158	139 112	
CHASE	72	5	3	10	-	-	-	-	215	874	947	68	285	-	-	-	63	-	1	6	-	-	89	114	69	8,917
CHERRY	66	-	-	22	-	-	19		189	1,098	1,823	34	-	1	-	-	24	3	2	1	-		285	74		11,614
CLAY	39	3 1	- 2	7 14	_ 2	-	15 2	1	191 340	2,076 1,247	545 947	25 109	58 961	- 5	-	-	84 40	3	3	5 6	-	-	131 85	178 168	109 76	
COLFAX	43	9		13	-	-	10	-	274	1,110	717	241	351	-	-	-	62	-	2	1	-	-	83	147	86	
CUMING	24	6	-	-	-	-	2	-	389	1,631	1,145	73	266	3	-		46	-	1	6	-	-	49	111	73	
DAKOTA	70	1	- 24	43	- 5	-	4 45	2	551 538	1,762 2,153	2,691 322	133 110	358 4	15	-	-	59 190	7	6	7		- 1	256 119	181 209	130 81	22,715 24,442
DAWES	69	4	2	28	-	-	16	- 1	183	1,200	863	19	1	2	-	-	140	4	7	10	-		142	137	41	11,741
DAWSON	18	1	2	39	-	53	12	-	1,068	3,664	1,660	49	177	1	33	-	187	4	3	12	-	-	174	311	175	
DEUEL	78 35	-	- 4	12	- 1	-	-	-	53 129	489 1,145	330 655	18 56	232	-	-	-	16	-	-	2	-	-	43 62	56 129		
DODGE	5	9	-	9	1	-	53	9	697	4,503	720	127	354	3	-	-	436	21	18	21	-	-	101	505	165	46,010
DOUGLAS	1 76	83	-	5	H	624	1,812	802	3,694 99	18,476 268	114 526	277	7	6 7	300	-	5,465 11	117	146	- 66	-	71	1,343 67	2,698 35	965 45	482,460 4,178
FILLMORE	34	12	2	59	-		14		264	1,143	940	106	617	-			21	-	1	3		_	75	124	66	4,178 12,348
FRANKLIN	50	-	3	-	- 7		2	- 1	81	639	773	13	306	-	-	-	2	-		-	-	1	76	84	32	7,073
FRONTIER FURNAS	60 38	-	7 17	-	7	-	-	- 1	66 246	597 1,134	845 691	52 17	73 453	2	-	-	- 40	- 5	-	- 3	-	-	90 89	39 132	70 103	6,299 10,227
GAGE	3	4	14	14	- 1	86	52	7	651	3,241	1,254	154	327	-	47	-	210	13	2	20	-	-	164	295	220	
GARDEN	77	1	-	6	-	-	2	-	58	510	538	19	83	-	-	-	5	1	-	2	-	-	101	9		4,497
GARFIELD GOSPER	83 73	2 1	10	14	- 1	-	- 6	1	117 100	466 668	455 503	34 10	120	-	-		13	- 8	-	- 3		-	61 62	35 6		3,949 4,626
GRANT	92	-	-	5	-	-	-	- 1	20	239	259	10	-	1	-	-	1	1	-	2	-	-	46	5	17	1,634
GREELEY	62	- 0	27	-	5	- 100	2		91	397	682	60	98	1	- 01	-	9	-	- 20	- 24	-	-	77	69		5,369
HALL	28	8	5 4	35 27	1	100	200	3	1,653 575	6,229 1,763	1,122	329 65	731	11	- 81	-	662 38	- 23	- 20	34 5	-		276 122	486 98		74,897 17,662
HARLAN	51	-	3	-	-	-	3	1	113	1,023	680	12	159	1	-	-	21	1	-	-	-	-	54	49		7,499
HAYES HITCHCOCK	79 67	-	-	7	1	-	-		18 346	217 713	386 718	8	16 6	2	-		- 4	- 1	-	-	-	1	55 43	101		2,581 6,321
HOLT	36	3	2	22	73	-	22	-	408	2,368	2,640	175	250	2	-	-	94	13	-	16	-	-	196	206		
HOOKER	93	1	1	11	-	-	4	-	70	206	222	2	-	2	-	-	-	-	-	-	-		35	23		1,779
HOWARD JEFFERSON	49 33	4	17 5	2	-	-	4 25	- 1	155 289	1,610 1,243	912 993	70 24	304 739	2	-		43 37	3	1	6 4	-	-	121 168	72 98		13,056 13,920
JOHNSON	57	- '	7	4	-	-	3	2	151	662	567	26	150	-	-	-	33	2	1	2	-	-	111	42		7,722
KEARNEY	52	-	8	6	1	-	2	-	186	1,450	808	57	779	-	-	-	20	2	-	1	-	-	77	91	_	-
KEITH KEYA PAHA	68 82	- 1	- 1	2	-	-	6	-	336 19	2,955 269	1,011 415	- 2	116	-	-	-	- 41	- 6	-	- 6	-	-	97 51	119	57	16,497 2,225
KIMBALL	71	-	-	50	-	-	1	-	134	704	442	8	21	-	-	-	25	1	2	2	-	-	71	77	31	6,392
KNOX	12	1	4	11	-	-	19	-	249	1,783	1,415	51	93	1	-	-	47	20	- 47	1	-	-	104	199	89	
LINCOLN	15	75 2	2	21	-	-	614 37	98	3,886 764	16,304 6,809	1,510 2,513	280 70	179 234	5 1	-	-	1,528 193	56 21	47 14	37 16	-	-	686 294	1,803 397	703 245	279,111 52,794
LOGAN	87	-	-	8	-	-	1	- 1	44	172	407	9	47	-	-	-	-	-	-	-	-	-	25	8	22	2,085
LOUP MADISON	88	- 11	2	14	1	-	10 47	2	40	278 4,746	323 963	6 179	133	- 4	-	-	5	17	- 11	1	-	-	26 220	3	18 389	1,963
MCPHERSON	90	- 11	- 3	6	-	-	-	-	881 24	4,746	292	-	-	-	-	-	263	-	-	30	-	-	220	363	5	45,656 1,262
MERRICK	46	1	-	19	- 1	- 1	10	- 1	368	1,484	868	124	246	-	-	-	33	2	3	1	L -		70	137	62	13,905
MORRILL NANCE	64 58	- 3	- 6	7	-	-	2	-	257 93	780 640	961 663	61 39	236 107	7	-	-	6 11	-	-	1	-	-	107 42	87 57	60 70	
NEMAHA	44	3		- '	-	-	4	-	84	1,132	435	6	76	-	-	-	24		-	1	-	-	110	103		
NUCKOLLS	42	1	4	1	-	-		-	153	869	1,210	11	547	3	-	-	35		1	3	-	-	83	128		
OTOE PAWNEE	11 54	- 1	28 5	- 3	-	-	21	- 1	503 78	2,137 380	1,138 532	5	134	1	-	-	58 9	- 2	- 3	- 5	-	-	124 57	178 39		
PERKINS	74	-	-	22		-	2	1	260	714	746	80	802	3	-	-	21	1	-	4	-	-	95	59	36	7,867
PHELPS PIERCE	37 40	5 2	18 5	20 4	-	-	11 5	-	594 400	1,971 1,581	1,068 1,123	195 113	210 194	3	-		90 24	6		2		-	111 58	163 136		
PLATTE	10	15	_	22	-	608	23	7	1,054	4,047	1,123	335	764	9	362	-	262	Z	8	17	-	-	204	240		
POLK	41	1	1	8	-	-	7	-	203	974	953	58	367	2	-	-	42	2	-	1		-	53	78	91	10,894
RED WILLOW RICHARDSON	48	6 10		41 18	-	-	26 13	1	327	2,108 1,373	722 857	78	158 24	4	-	-	134 50	13	7	2	-	-	142 124	144 124		
ROCK	19 81	10 -	-	4	3	-	- 13	-	201 89	232	857 687	7	58	-	-	-	-	-	-	-	-	-	88	124		
SALINE	22	1		7	-	-	47	-	238	1,805	943	106	711	1	-		65	-	-	2		-	137	270	73	21,047
SARPY SAUNDERS	59 6	12 2		10 26	94	-	158 23	6,371 1	3,152 713	9,471 4,034	157 1,429	384 168	86 230	10	-	-	1,019 175	27 6	11	52 8	-	- 2	357 257	672 205		
SCOTTS BLUFF	21	5		15	2	-	73	4	970	4,760	1,327	49	466	-	-	-	334	16		29	-	-	344	460		
SEWARD	16	3		14	21	-	23	6	440	2,815	1,250	84	659	2	-		59	3	2	9	-	-	144	244	190	26,285
SHERIDAN	61 56	- 1	- 6	8 5	-	-	4 15	- 1	69 145	1,083 697	1,150 767	48 32	147 32	- 6	-	-	19 16	2	1	2	-	-	152 78	98 47	47 55	-
SIOUX	80	-	-	1	-	-	-	-	45	137	794	9	2	1	-		-	-	-	-		-	58	7		
STANTON	53	- 4	2	- 42	3	-	1	-	171	1,142	731	67	1	1	-		13				-	-	74	51		10,232
THAYER THOMAS	32 89	- 4	- 3	43	-	-	9	-	223 68	1,024 151	1,054 292	64	762 -	- 1	-		- 17	-	- 1	3	-	-	95 58	135		
THURSTON	55	-	5	-	-	-	25	-	155	526	489	1	1	-	-	-	22	_	-	1	1	1	70	87		
VALLEY	47	-	9	12	-	-	7	1	243	906	811	91	118	5	-	-	12	- 6	1	3	-	-	104	98		
WASHINGTON WAYNE	29 27	- 1	10	- 12	-	-	11 46	24	597 226	3,861 1,164	859 694	75 102	179 26	2	-	-	437 50	6	- 4	2	-	-	112 115	135 69		
WEBSTER	45	-	13	3	-	-	22		99	736	577	23	177	-	-		5		-	1	-	-	117	51		7,195
WHEELER	84	-	-	9	-	-	9	-	22	144	410	16	19	-	-	-	-	-	-	-	-	-	32	1	6	2,123
		4.4		42			ر ۾		F00	2 544	1 004	160	720				0.4	-		40		1		110	04	20.555
YORK STATE	17	14	- 4	12	-	-	- 8	-	589	2,514	1,064	160	736	- 3	-	-	- 84	- 6	-	16	1,591	10,708	191 25	118 15		22,555 69,190

NEBRASKA

Good Life. Great Future.

DEPARTMENT OF MOTOR VEHICLES

www.ne.gov

